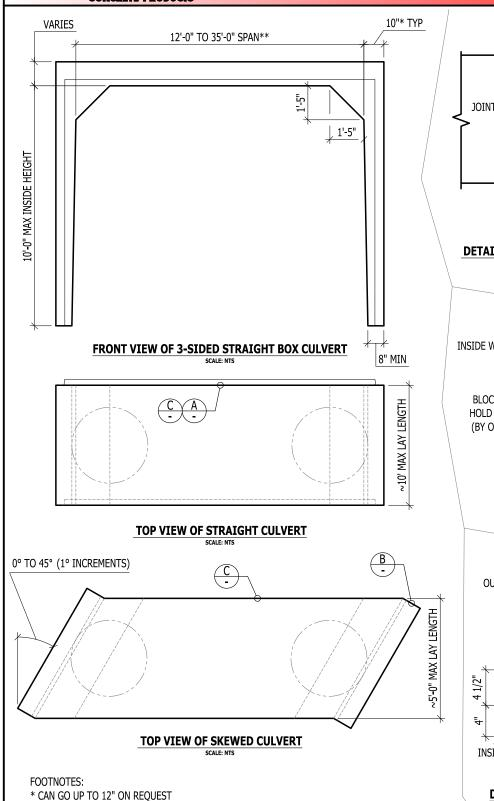
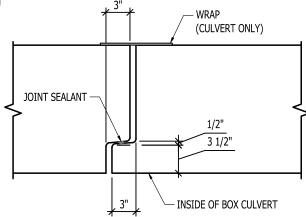


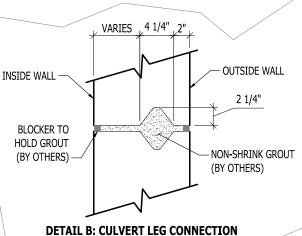
TYPICAL 3-SIDED CULVERT



** 1' INCREMENTS FOR STRAIGHT CULVERTS, SKEWED CULVERTS VARY BASED OFF OF SKEW



DETAIL A: SHIP LAP DETAIL (STRAIGHT CULVERT ONLY)



OUTSIDE OF CULVERT 1/2" 1 1/4" NON-SHRINK GROUT

DETAIL C: CULVERT TYPICAL GROUT CONNECTION

© 2020 H² Pre-Cast Inc.

H² Pre-Cast Inc.

3835 N Clemons East Wenatchee, WA 98802 Phone: (509) 884-6644 Fax: (509) 884-4567

(BY OTHERS)